VT HALO GLOBAL ASIAN CONSUMER FUND

March 2024 Fact Sheet



All Data at 12.00 GMT 28th March 2024

Portfolio Description

The VT Halo Global Asian Consumer Fund aims to achieve an annualised total return before fees of 8-12% over the period of an economic cycle of typically 5-7 years. This will be achieved from investing in companies globally which are exposed to the growth of the Asian middle class and the corresponding rise in their consumption.

Fund Manager's Comments

The Fund (B £ Acc class) rose 1.1% in March driven by strong stock selection in Vietnam. The Vietnamese market, as reflected by the Ho Chi Minh Index, has risen 13.5% ytd in GBP and the economy posted robust 1Q24 GDP of 5.7%. Stocks were further buoyed by the potential FTSE reclassification of Vietnam from "frontier" to "emerging" market status. However there remain some key hurdles for EM classification, one of which being the pre-funding requirements of orders and on March 20th, the Vietnamese Ministry of Finance announced a draft trading regulation, which included removing the requirement for pre-funding for foreign institutional investors. According to JPMorgan, if FTSE did upgrade Vietnam it could lead to a potential US\$523m of passive flows with key beneficiaries being the biggest names in the index. We should note that Vietnam remains some way away from being on the watch list for MSCI classification with key limitations being foreign ownership limits and FX market liberalisation. However, a FTSE reclassification would certainly help improve MSCI and global investor perception of the country. Vietnam is the Fund's third largest country in terms of investment exposure, so we are positioned for this positive outlook.

The fund has a significant exposure to travel related stocks. TongCheng Travel the domestic Chinese OTA reported 4Q results with total revenue growing 109% yoy, exceeding market expectations. Demand for travel is showing no signs of abating in China as consumers continue their shift towards experience-based consumption and away from goods. Another company that benefits from more outdoor based activities is Anta Sports, which reported 2023 earnings +35% yoy. Anta is one of the largest domestic sports brands in China and we particularly like its multi brand exposure. The company owns a 52% stake in Amer Sports, which owns the Solomon, Wilson and Arc'teryx brands. These brands posted growth of over 40% in China last year as demand for outdoor and more technical sports grow in the country. We have been witnessing a polarisation in Chinese consumption with the middle end trading down and the premium consumer continuing to do well. The outdoor segment is leading the growth in Chinese sportswear driven not only by an increased desire to exercise, but also social activities outside. The company is also well positioned to capitalise on fashion's Gorpcore trend, which mixes outdoor functional clothes with lifestyle elements.

Whilst investors we meet continue to have concerns over the Chinese economy and geopolitics, a lesser-known trend that is emerging is an increasing focus on improving shareholder returns. Companies either in China or listed in Hong Kong such as the internet companies began stepping up buybacks, increasing dividends, as well as announcing special dividends. Tencent generates US\$25bn in free cash flow and the company recently increased its dividend by over 40% yoy as well as increasing its share buyback programme, taking its total yield including capital return to 5%. Noah, the Chinese US listed wealth manager recently announced a special dividend and an increase in its payout ratio, taking its implied yield to an astonishing 20%, with management expecting continued strong cash flow from future operations. Noah had a cash balance of Rmb5.3bn compared to its market cap of Rmb 4.8bn at 4Q23 giving you a sense of just how oversold some of the Chinese stocks have become.

B £ Acc NAV 161.5p

Investment **Halo Global Asset** Manager: Management

Andrew Williamson-**Fund Manager:**

Jones

ACD: **Valu-Trac Investment**

Management Ltd.

UK UCITS IV OEIC Fund Type:

Launch Date: 3 Nov 2014

> Classes: В, С

Base Currency: Sterling

Dealing & Valuation: Daily 12.00pm

> Year End: 30 June

B: 0.95% p.a. Management fee:

C: 0.75% p.a.

ISIN:

B \$ Acc GB00BRWQWY25 B \$ Inc GB00BRJTG867 B £ Acc GB00BRW0WX18 B £ Inc GB00BRGCDS71 B € Acc GB00BK9WNR45 B € Inc GB00BK9WNQ38 GB00BRWQX051 C \$ Acc C \$ Inc GB00BRJTG974 C £ Acc GB00BRWQWZ32 GB00BRGCDT88 C € Acc GB00BK9WNT68

Asset Under Mgt \$86m

C € Inc

National Depository:

Westminster **Bank PLC**

GB00BK9WNS51

Dealing Frequency:

Daily NAV available: **Bloomberg, Refinitive**

> Morningstar & Valu-Trac

Issued and approved by Halo Global Asset Management Itd Authorised and regulated by

Financial Conduct Authority.

VT HALO GLOBAL ASIAN CONSUMER FUND

March 2024 Fact Sheet

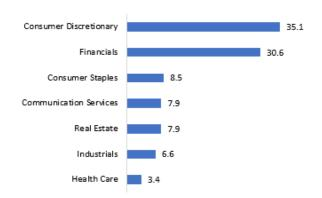


All Data at 12.00 GMT 28th March 2024

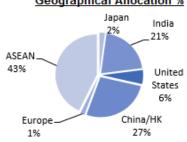
Top 10 Holdings (% of NAV)



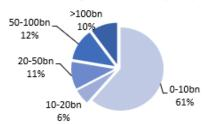
Sector Allocation (% of NAV)



Geographical Allocation %



Market Cap Allocation % (USD)

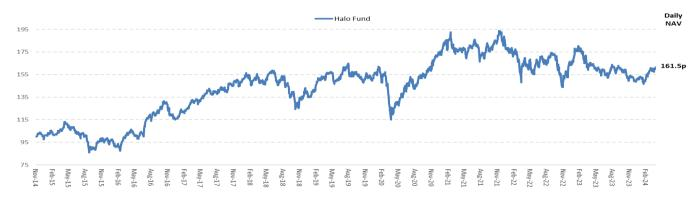


Annual Returns GBP (%)	2019 14.1	2020 13.9	2021 1.0	2022 -5.7	2023 -9.2
Rolling performance (%)	Ytd	1yr	Зуr	5yr	Incep.
	5.6	-0.8	-8.1	5.7	61.5

NB: performance numbers are net of fees.

Fund Performance since Inception

Performance data shown is of the B £ Net Acc. share class. **Past performance is not a guarantee of future returns.** Data from Valu-Trac Administration Services and Reuters. This is for illustrative purposes only and in accordance with our Prospectus Halo does not benchmark against any index.



Where this communication constitutes a financial promotion/marketing communication it is issued and only made available to, and directed at, (a) persons who have professional experience in matters relating to investments falling within Article 19(1) of the Financial Services and Markets Act 2000 (Financial Promotion) Order 2005 (the "Order") or (b) high net worth entities, and other persons to whom it may otherwise lawfully be communicated, falling within Article 49(1) of the Order (all such persons together being referred to as "relevant persons"). This communication must not be acted on or relied on by persons who are not relevant persons. Any investment or investment activity to which this communication relates is only available to relevant persons and will be engaged only with relevant persons. This is for professional clients and eligible counterparties only. This is an Undertaking for Collective Investment in Transferable Securities (UCITS) regulated by The Financial Conduct Authority (FCA) in the United Kingdom. The information herein was obtained from various sources. We do not guarantee its accuracy. This information is for your private information and is for discussion purposes only. A variety of market factors and assumptions may affect this analysis does not reflect all possible loss scenarios. There is no certainty that the parameters and assumptions used in this analysis can be duplicated with actual investments. Neither the information, recommendations or opinions expressed herein constitutes an offer to buy or sell the specified investment product. Foreign currencies denominated investments are subject to fluctuations in exchange rates that could have a positive or adverse effect on the investor's return. Unless otherwise stated, any pricing information in this presentation is indicative only and is subject to change. Prior to undertaking any investment, you should discuss with your professional tax, accounting or other advisor how such a particular investment(s) affects you and whether it is su

Tel: +44(0) 7769885127

fh@hgamuk.com

Web: www.hgamuk.com